

5mm Round Hyper Red LED T-1 3/4

Technical Data Sheet

Model No: LL-503VC2E-V1

Spec No:U508V2 Approved: Liu Lucky Light Electronics Co., Ltd Rev No:V.2 Checked: Wu Date:Mar/27/2003 Page: 1 OF 7
Drawn: Zhang



Features

- ◇ Popular T-1 3/4 diameter package
- ♦ High efficiency
- Selected minimum intensities
- ♦ General purpose leads
- ♦ Available on tape and reel
- ♦ Reliable and robust
- ♦ Pb free
- ♦ The product itself will remain within RoHS complaint Version.

Descriptions

- ♦ The series is specially designed for applications requiring higher brightness
- ♦ The LED lamps are available with different colors, intensities .

Applications

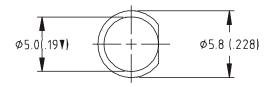
- Status indicators.
- ♦ Commercial use.
- Advertising Signs.
- ♦ Back lighting

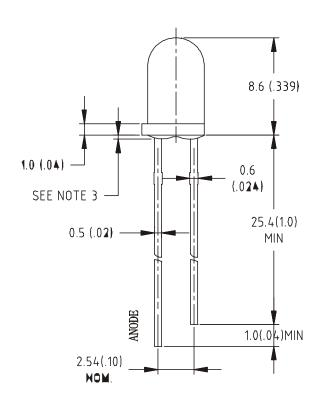
Spec No:U508V2 Rev No:V.2 Date:Mar/27/2003 Page: 2 OF 7 Approved: Liu Checked: Wu Drawn: Zhang

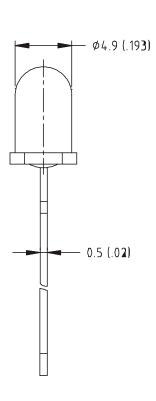
Lucky Light Electronics Co., Ltd <u>Http://www.luckylight.cn</u>



Package Dimension:







Model No.	Material	Lens Color	Source Color	
LL-503VC2E-V1	InGaAlP	Water Clear	Hyper Red	

Notes:

- 1. All dimensions are in millimeters (inches).
- 2. Tolerance is ± 0.25 (.010")mm unless otherwise noted.
- 3. Protruded resin under flange is 1.0mm(.04") max
- 4. Specifications are subject to change without notice.

Spec No:U508V2Rev No:V.2Date:Mar/27/2003Page: 3 OF 7Approved: LiuChecked: WuDrawn: Zhang

Lucky Light Electronics Co., Ltd <u>Http://www.luckylight.cn</u>



Absolute Maximum Ratings at Ta=25℃

Parameter	Symbol	MAX	Unit
Power Dissipation	PD	100	mW
Peak Forward Current (1/10 Duty Cycle, 0.1ms Pulse Width)	IFP	100	mA
Continuous Forward Current	IF	25	mA
Reverse Voltage	VR	5	V
Operating Temperature Range	Topr	-40℃ to +85	5℃
Storage Temperature Range	Tstg	-40℃ to +10	0℃
Lead Soldering Temperature [4mm(.157") From Body]	Tsld	260℃ for 5 Se	conds

Electrical Optical Characteristics at Ta=25 [℃]

Parar	meter	Symbol	Min.	Тур.	Max.	Unit	Test Condition
Viewing	, Angle*	2 θ _{1/2}		20		Deg	(Note 2)
Forward Voltage		V _F		2.0	2.4	V	IF =20mA
Reverse	Current	I _R			10	μΑ	V _R =5V
Peak Emis Wavelength		λр		632		nm	IF =20mA
Dominant Wavelength	า	λd		624		nm	IF =20mA
Spectrum Radiation Bandwidth		Δλ		20		nm	IF =20mA
	1AC	IV	1000	1600		mcd	IF =20mA
Luminous Intensity (Note 1)*	2BC		1500	2400			
	3BC		1950	3120			
	2CC		2900	4640			
	3CC		4000	6400			
	4DC		6600	10560			

Notes:

1.Luminous Intensity Measurement allowance is $\pm 10\%$

2. θ _{1/2} is the off-axis angle at which the luminous intensity is half the axial luminous intensity

Spec No:U508V2 Rev No:V.2 Date:Mar/27/2003 Page: 4 OF 7
Approved: Liu Checked: Wu Drawn: Zhang
Lucky Light Electronics Co., Ltd

Http://www.luckylight.cn



Reliability

1) Test Items and Results

Test Item	Standard Test Method	Test Conditions	Note	Number of Damaged
Resistance to Soldering Heat	JEITA ED-4701 300 302	Tsld=260±5℃,10sec 3mm from the base of the epoxy bulb	from the base of the epoxy 1 time	
Solderability	JEITA ED-4701 300 303	Tsld=235±5℃,5sec(using flux)	1time over 95%	0/100
Themal Shock	JEITA ED-4701 300 307	0°C~100°C 15sec,15sec	100 cycles	0/100
Temperature Cycle	JEITA ED-4701 100 105	-40°C~25°C~100°C~25°C 30min,5min,30min,5min	100 cycles	0/100
Moisture Resistance Cylic	JEITA ED-4701 200 203	25℃~65℃~-10℃ 90%RH 24hrs/1cycle	10 cycles	0/100
High Temperature Storage	JEITA ED-4701 200 201	Ta=100°C	1000hrs	0/100
Terminal Strength (Pull test)	JEITA ED-4701 400 401	Load 10N (1kgf) 10±1sec	Nonotic eable damage	0/100
Terminal Strength (bending test)	JEITA ED-4701 400 401	Load 5N (0.5kgf) 0° ~90° ~0° bend 2 times	Nonotic eable damage	0/100
Temperature Humidity Storage	JEITA ED-4701 100 103	Ta=60℃,RH=90%	1000hrs	0/100
Low Temperature Storage	JEITA ED-4701 200 202	Ta=-40°C	1000hrs	0/100
Steady State Operating Life		Ta=25℃, IF=30mA	1000hrs	0/100
Steady State Operating Life of High Humidity Heat		Ta=60℃,RH=90% ,IF=30mA	500hrs	0/100
Steady State Operating Life of Low Temperature		Ta=-30℃, IF=20mA	1000hrs	0/100

2)Critera For Judning The Damage

Item	Symbl	Test Conditions	Criteria for Judgement	
			Min	Max
Forward Voltage	VF	I⊧=20mA	_	F.V.*)×1.1
Reverse Current	IR	VR=5V	_	F.V.*)×2.0
Luminous Intensity	IV	I⊧=20mA	F.V.*)×0.7	_

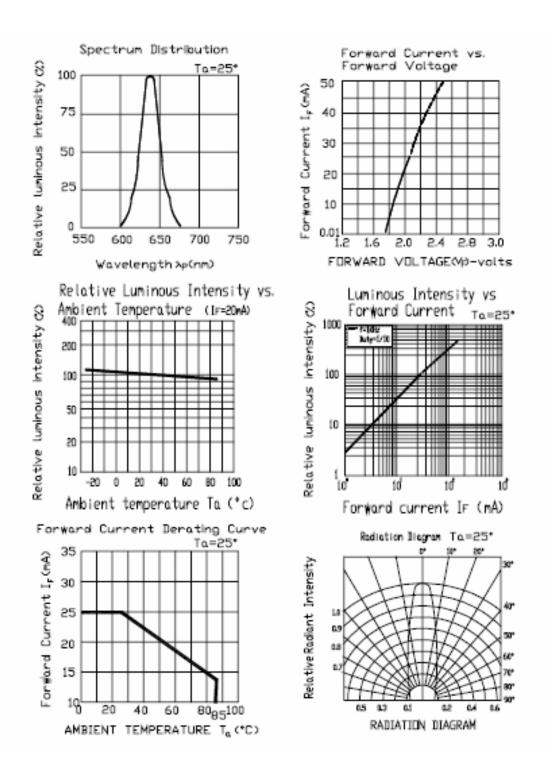
*)F.V.:First Value

Spec No:U508V2 Approved: Liu Lucky Light Electronics Co., Ltd Rev No:V.2 Date:Mar/27/2003 Checked: Wu

Page: 5 OF 7 Drawn: Zhang



Typical Electrical / Optical Characteristics Curves (25℃ Ambient Temperature Unless Otherwise Noted)



Spec No:U508V2
Approved: Liu
Lucky Light Electronics Co., Ltd

Rev No:V.2 Checked: Wu Date:Mar/27/2003 Page: 6 OF 7 Drawn: Zhang



Please read the following notes before using the datasheets

1. Over-current-proof

Customer must apply resistors for protection, otherwise slight voltage shift will cause big current change (Burn out will happen).

2. Storage

- 2.1 Do not open moisture proof bag before the products are ready to use.
- 2.2 Before opening the package, the LEDs should be kept at 30℃ or less and 90%RH or less.
- 2.3 The LEDs should be used within a year.
- 2.4 After opening the package, the LEDs should be kept at 30℃ or less and 70%RH or less.
- 2.5 The LEDs should be used within 168 hours (7 days) after opening the package.

3. Soldering Condition

- 3.1 Pb-free solder temperature profile
- 3.2 Reflow soldering should not be done more than two times.
- 3.3 When soldering, do not put stress on the LEDs during heating.
- 3.4 After soldering, do not warp the circuit board.

4. Soldering Iron

Each terminal is to go to the tip of soldering iron temperature less than 260℃ for 5 seconds within once in less than the soldering iron capacity 25W. Leave two seconds and more intervals, and do soldering

of each terminal. Be careful because the damage of the product is often started at the time of the hand solder.

5.Repairing

Repair should not be done after the LEDs have been soldered. When repairing is unavoidable, a double-head soldering iron should be used. It should be confirmed beforehand whether the characteristics of the LEDs will or will not be damaged by repairing.

Spec No:U508V2 Rev No:V.2 Date:Mar/27/2003 Page: 7 OF 7
Approved: Liu Checked: Wu Drawn: Zhang

Lucky Light Electronics Co., Ltd